











CONCEPT 2.0 PP. 6-7



NUVO PP. 8-9



ERGOHUMAN PP. 10-13



APOLLO PP. 14-19



FUZION PP. 20-21



PRIMA P. 28



VERONA P. 28



ODYSSEY P. 29



LEXINGTON P. 30



LOUISVILLE P. 30



24/7 P. 31



PULSAR P. 36



AXIS P. 36-37



SWITCH PP. 38



FLIP P. 39



4X4 SERIES PP. 40-41



AVIATOR P. 42



NEWPORT P. 45



RACER ST P. 46



OSS400 P. 46



DRAFTING P. 47



ECLIPSE P. 48



BREEZE P. 48









DAKOTA PP. 50-51



& OPTIONS P. 45

REENGUARD All Eurotech products have been certified by GREENGUARD as meeting the Indoor Air Quality pollutant guidelines and standards. The GREENGUARD Environmental Institute is an industry-independent, non-profit organization that oversees the GREENGUARD Certification Program (SM), which certifies indoor products based on strict chemical emissions criteria. Products are tested and verified to meet the stringent GREENGUARD Indoor Air Quality Certified. GREENGUARD Certification provides third-party assurance that products have been tested for potentially harmful chemical emissions, and found to meet allowable levels established by recognized public health authorities. For more information visit www.greenguard.org.

fabrix





































hi tech with simple lines soft touch mesh comfort environmentally friendly

key features

- F Synchrotilt mechanism
- Seat slider
- Height adjustable arms
- Swivel arm
- Adjustable arm depth
- Mesh Seat and Back3
- Adjustable Lumbar Support

\$1,095 mid back NUV1 \$1,160 high back NUV1+HRNUV





























ergohuman = eco-friendly

Base

MATERIAL ANALYSIS

Recyclable and % of recycled production non-recyclable % of post use Material Category **Chair Components** component recyclability materials used comparative Headrest Inner & Outside Frame Back Inner & Outside Frame Seat Inner & Outside Frame 80-90% Plastic (42%) Lumbar Support Inner & Outer Frame Arm Upright Headrest Post Horizontal Bar U-shape Support Frame (2.34kgs) Seat Support Frame (1.70kgs) Recyclable Aluminum Alloy (35%) Arm Frame (0.31kgs) 10% Aluminum Base (3.2kgs) 97% Mechanism (0.67kgs) Arm upright inside pipe Top plate of mechanism Screw & Bolt 50%-80% Steel (19%) Back Bracket L- Bracket Mesh fabric (1%) American Mesh (0.215kgs) 0 Arm PU Pad (0.20kgs) 0 PU(3%) Non-recyclable 3% Seat Front PU Foam (0.62kgs)



blue mesh KM15



plum red mesh KM12



green mesh KM14



black leather



grey mesh W09-53



black mesh W09-1



orange/copper mesh KM13

SEE PAGES 8-9 FOR BLACK MESH & BLACK LEATHER.





















Blue 5802/PM06





Silver 5882/PM07





Red 5876/PM09



Black 5806/PM01













apollo



key features MMT9300

A Tilt Tension Control

D Tilt Lock

F Synchro-Tilt

G Seat Height Adjustment

H Waterfall Seat

J Back Height Adjustment

L Width Adjustable Arms

M Arm Height Adjustment

\$420 mesh seat & back **MMT9300**

\$385 guest MTG9900

MMT9300

Mesh seat & back













apollo



key features MTHB94

A Tilt Tension Control

D Tilt Lock

F Synchro-Tilt

G Seat Height Adjustment

H Waterfall Seat

J Back Height Adjustment

L Width Adjustable Arms

M Arm Height Adjustment

\$420 ratchet back MTHB94 \$490 ratchet back MFHB9SL \$57 headrest HRAP99



MTBH94

Black fabric seat / Black mesh back

MFHB9SL

Black fabric seat/ Black mesh back













key features

A Tilt Tension Control

C Knee Tilt

D Tilt Lock

G Seat Height Adjustment

H Waterfall Seat

eco/bonded black leather

\$515 high back **LE410HI**

\$490 mid back **LE450**

\$460 guest **LEG470**

manchester LE150





key features **A** Tilt Tension Control **C** Knee Tilt **D** Tilt Lock **G** Seat Height Adjustment **H** Waterfall Seat GREENGUARD'

europa



\$490 high back **VE111 \$450** mid back **VE222 \$425** guest **VE333**

All models available in BLACK and BROWN VINYL













24/7 EXTRA THICK SEAT AND BACK CUSHIONS

key features

- A Tilt Tension Control
- **B** Center Tilt
- **D** Tilt Lock
- **E** Back Angle Adjustment
- **G** Seat Height Adjustment
- **H** Waterfall Seat
- I Forward Seat Tilt
- J Back Height Adjustment
- N Seat Angle Adjustment

\$470 24/7

Warranty is 5 years on all components, except foam and upholstery, which are 2 years.





Dove Black 5806



excelsior 350lb. Weight Limit

key features

- A Tilt Tension Control
- **B** Center Tilt
- **D** Tilt Lock
- L Width Adjustment Arms
- M Arm height Adjustment





















 ABT™ Active Back Technology. A unique flexible and supportive back

Space saving flip up seats allow chairs to nest

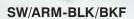
SW/ARM-BLK/BKF \$500 per chair

SW550-BLK/BKF **\$475** per chair

SW/ARM-ORG/WHT **\$500** per chair

SW/550-ORG/WHT **\$475** per chair

PACKED TWO PER CARTON NO SPLIT CARTONS



Black fabric / Black frame WITH arms

SW550-BLK/BKF

Black fabric / Black frame NO arms

SW/ARM-ORG/WHT

Orange fabric / White back & seat pan / Silver frame WITH arms

SW/550-ORG/WHT

Orange fabric / White back & seat pan / Silver frame NO arms







 Space saving flip up seats allow chairs to nest

NT1000-BLK \$290 per chair

NT5000ARM-BLK \$300 per chair

PACKED TWO PER CARTON NO SPLIT CARTONS

NT1000-BLK

Black fabric seat / Mesh Back Black frame NO arms

NT5000ARM-BLK

Black fabric seat / Mesh Back Black frame WITH arms





4x4 series



49802A





498SL key features

- A Tilt Tension Control
- **B** Center Tilt
- **D** Tilt Lock
- **E** Back Angle Adjustment
- **G** Seat Height Adjustment
- **H** Waterfall Seat
- I Forward Seat Tilt
- J Back Height Adjustment
- K Seat Depth Adjustment
- L Width Adjustable Arms
- M Arm Height Adjustment
- **N** Seat Angle Adjustment

4x4sl

\$475 498SL

upholstered back w/ seat slider

4x4 cruze

\$345 4984

upholstered back



slider seat mechanism









key features

A Tilt Tension Control

D Tilt Lock

F Synchro-Tilt

G Seat Height Adjustment

L Width Adjustable Arms

M Arm Height Adjustment

shell back

\$425 mesh MM5506

\$425 fabric **FM5505**



Black Mesh F241



Black AT33



Burgundy AT31



Charcoal H5511



Navy AT30









slider

key features

- **D** Tilt Lock
- **E** Back Angle Adjustment
- **G** Seat Height Adjustment
- **H** Waterfall Seat
- I Forward Seat Tilt
- J Back Height Adjustment
- **K** Seat Depth Adjustment
- L Width Adjustable Arms
- **M** Arm Height Adjustment

upholstered back

\$460 1701



Black AT33

Burgundy AT31









key features

- A Tilt Tension Control
- **B** Center Tilt
- **D** Tilt Lock
- **E** Back Angle Adjustment
- **G** Seat Height Adjustment
- **H** Waterfall Seat
- I Forward Seat Tilt
- **J** Back Height Adjustment
- L Width Adjustable Arms
- M Arm Height Adjustment
- N Seat Angle Adjustment

shell back

\$420 FM4087





Burgundy AT31



Charcoal H5511









tuscany

key features

- A Tilt Tension Control
- **B** Center Tilt
- **D** Tilt Lock
- **G** Seat Height Adjustment
- **H** Waterfall Seat
- L Width Adjustable Arms
- M Arm Height Adjustment

upholstered back

BLACK LEATHER

\$345 LT5213



mystic

key features

- A Tilt Tension Control
- **B** Center Tilt
- **D** Tilt Lock
- **G** Seat Height Adjustment
- **H** Waterfall Seat
- M Arm Height Adjustment

upholstered back

\$300 FT5551



Black AT33



Burgundy AT31



Navy AT30



key features

- A Tilt Tension Control
- **B** Center Tilt
- **D** Tilt Lock
- **G** Seat Height Adjustment
- **L** Width Adjustable Arms
- M Arm Height Adjustment

upholstered back

\$280 fabric **FT5241** \$280 mesh MT5241

newport



Black Fabric



F241



Grey Mesh













racer st

key features

- **A** Tilt Tension Control
- **B** Center Tilt
- **D** Tilt Lock
- **G** Seat Height Adjustment
- **H** Waterfall Seat
- J Back Height Adjustment

shell back

\$345 FT4547



Black AT33



Charcoal



Burgundy



oss400

key features

- **G** Seat Height Adjustment
- **H** Waterfall Seat
- J Back Height Adjustment

shell back

\$260 OSS400

SEE PAGE 45 FOR ARM OPTION.



Ebony H06

Pewter H11

Blue H14

Crimson H12









drafting stools

key features

- **G** Seat Height Adjustment
- **H** Waterfall Seat
- J Back Height Adjustment

shell back

\$260 JAY500

INCLUDES BOTH CASTERS AND GLIDES











AS SHOWN WITH OPTIONAL PU20 ARM **\$360**

key features

- **G** Seat Height Adjustment
- **H** Waterfall Seat
- J Back Height Adjustment

shell back

\$290 OSS400 w/DSK500

BACK ADJUSTS UP & DOWN 2.5" **INCLUDES BOTH CASTERS AND GLIDES**

SEE PAGE 45 FOR ARM OPTION. Blue H14









Crimson H12









- **G** Seat Height Adjustment
- **H** Waterfall Seat
- J Back Height Adjustment
- L Width Adjustable Arms
- M Arm Height Adjustment

\$425 DFT9800

RATCHET BACK ADJUSTS UP & DOWN 2.8" INCLUDES BOTH CASTERS AND GLIDES

Black Mesh/Fabric PM01/5806







fabr

SEE PAGE 59 FOR DETAILS.

eclipse





FS8277



A Tilt Tension Control

FT8289

- **D** Tilt Lock
- F Synchro Tilt
- **G** Seat Height Adjustment
- **H** Waterfall Seat
- **L** Width Adjustable Arms
- M Arm Height Adjustment

\$340 FT8289





Black AT33

TREENGUARD'



without casters

FS9070

\$195 GREY FS8277 \$195 BLACK FS9077

FS9077

with casters

\$200 GREY FS8270 **\$200** BLACK FS9070





Black AT33







$_{\text{mesh}}\, dakota\, 2$



features & options



adjustable arm rests
Height & width adjustable arm
kit with push button height
adjustment.

\$70 PU22

FOR MODEL#'S OSS400 AND RG33.



casters

Soft wheel casters are used to slow down chair movement on uncarpeted surface.

\$63 2-tone soft wheel casters **2T-CAS**

\$45 soft dual wheel casters CAS-SF01







tilt tension control

Increase or decrease tilt tension depending on user's bodyweight.



center-tilt

Chair tilts from a point under the center of the seat allowing you to rock. Tension adjustable.



knee-tilt

Chair tilts from a point at the front of the seat keeping your feet on the floor as you rock.
Tension adjustable.



tilt lock

Lock in positions to accommodate your posture.



back angle adjustment

Adjust to change the angle of the back in relation to the seat. Will allow for multiple angles based on individual's size.



synchro-tilt

Backrest and seat tilt in unison. Back tilts more than seat and is tension adjustable.



seat height adjustment

Raise or lower so your feet rest flat on the floor. This will accommodate individuals of all different heights.



waterfall seat

Reduces pressure at the back of the knee allowing for good blood flow.



forward seat tilt

Allows chair to tilt forward changing the angle of your thighs in relation to the floor. Allows for full back support when working at a computer.



back height adjustment

Raise or lower to support the lumbar (lower back) region.



seat depth adjustment

Change the depth of the seat to accommodate the length of your thighs. Keeps your back in contact with the backrest while avoiding pressure behind your knees.



width adjustable arms

Adjusts arms inward or outward to match an individual's shoulder span for maximum comfort.



arm height adjustment

Raise or lower so your forearms rest comfortably while typing at a computer and working at your desk.



seat angle adjustment

Seat angle will lock in any position from front to back.



swivel arm

Arm swivels left to right



arm depth adjustment

Arm moves forward and backward.

fab (r) i x - custom upholstery program

Eurotech's products are designed to meet the real needs of people who work in all kinds of offices. We have taken our most popular chairs and offer them to you in many exciting fabrics. And, best of all, they ship in only 7 working days. We now offer a full C.O.M. program that allows your fabric to be upholstered on any of the chairs. Please contact customer service for full details and specifications.



ergohuman





LEM6ERGLO(N)

grade 1 grade 2 grade 3 healthcare C.O.M. **1.00** yards

LE10ERGLO(N)

grade 1 grade 2 grade 3 healthcare C.O.M. **1.25** yards

C.O.M. **1.25** yard



SHOWNI N
PATTERN: RING
COLOR: THYME

LEM4ERG(N)

SEE PAGES 10-13 FOR CHAIR FEATURES.

LEM4ERG(N)

grade 1 grade 2 grade 3 healthcare C.O.M. **1.00** yards

LE9ERG(N)

grade 1 grade 2 grade 3 healthcare C.O.M. **1.50** yards



SHOWN IN
PATTERN: RHUMBA
COLOR: TEXAS TEA



LE10ERGLO(N)

fab (r) ix-custom upholstery program



55

REENGUARD'

apollo



MFT945SL



MFT945SL

grade 1 grade 2 grade 3 healthcare

C.O.M. **1.00** yards



SHOWNI N PATTERN: PERFECTION COLOR: GREY

SEE PAGES14-19 FOR CHAIR FEATURES.

MM95SL

grade 1 grade 2 grade 3 healthcare C.O.M. **1.00** yards



SHOWNI N PATTERN: SASSY COLOR: GLOW



fab (ix-custom upholstery program MFHB9SL grade 1 grade 2 grade 3 healthcare C.O.M. **1.00** yards SHOWN IN PATTERN: PRISM COLOR: LINEN MTHB94 grade 1 grade 2 grade 3 healthcare C.O.M. **1.00** yards SHOWN IN MTHB94 PATTERN: PIVOT COLOR: ORCHID REENGUARD

apollo





MTG9900

grade 1 grade 2 grade 3 healthcare

C.O.M. **1.00** yards



SHOWNI N PATTERN: RATIO COLOR: STORM

SEE PAGE 14-19 FOR DETAILS.

DFT9800

grade 1 grade 2 grade 3 healthcare

C.O.M. **1.00** yards INCLUDES BOTH CASTERS AND GLIDES.



SHOWNI N PATTERN: CIRQUE COLOR: DECO CORAL

SEE PAGE 47 FOR CHAIR FEATURES.



DFT9800

fab (r) ix-custom upholstery program



RG33

grade 1

grade 2

grade 3 healthcare

C.O.M. **1.50** yards



SHOWNI N PATTERN: SOJOURN COLOR: JUST BLUE

SEE PAGE 52 FOR ARM OPTION. SEE PAGE 43 FOR CHAIR DETAILS

oss400



SHOWNI N PATTERN: BLINK

SEE PAGE 52 FOR ARM OPTION. SEE PAGES 46 FOR CHAIR DETAILS

COLOR: NUTSHELL





fab Tix

fab (r) ix-custom upholstery program





COLOR: MERLOT

SEE PAGES 40-41 FOR CHAIR FEATURES.

racer

FM4087

grade 1 grade 2 grade 3 healthcare

C.O.M. **1.80** yards



SHOWNI N PATTERN: SASSY COLOR: CYPRESS

SEE PAGE 44 FOR CHAIR FEATURES.

aviator



racer st

FT4547

grade 1 grade 2

grade 3 healthcare

C.O.M. **1.80** yards



SHOWNI N PATTERN: PIVOT COLOR: ORCHID

SEE PAGE 46 FOR CHAIR FEATURES.

FM5505

grade 1 grade 2

grade 3 healthcare

C.O.M. **2.00** yards



SHOWN IN PATTERN: CHAIN DOT COLOR: COIN

SEE PAGE 42 FOR CHAIR FEATURES.



fab(r)ix-custom upholstery program



grade 3 healthcare

C.O.M. .50 yards



SHOWNI N PATTERN: TANGENT COLOR: ROULETTE

with casters

FS8270 (grey) FS9070 (black)

grade 1

grade 2

grade 3 healthcare

C.O.M. .50 yards



PATTERN: TANGENT COLOR: CHAMBRAY

FT8289

grade 1

grade 2

grade 3 healthcare

C.O.M. .70 yards



SHOWNI N PATTERN: PERFECTION COLOR: GREY

FT8289

63

SEE PAGE 48 FOR CHAIR FEATURES.



dakota 9011 8011 9011 stacker 8014 without arms 8011 with arms grade 1 grade 1 grade 1 grade 2 grade 2 grade 2 grade 3 healthcare grade 3 healthcare grade 3 healthcare C.O.M. **.85** yards C.O.M. **.80** yards C.O.M. **.80** yards SHOWNI N SHOWNI N SHOWNI N PATTERN: SMART SUEDE PATTERN: SIMPLICITY PATTERN: INTERVAL COLOR: SOY COLOR: WINE COLOR: GRAPHITE SEE PAGE 50 FOR CHAIR FEATURES. fab Tix

fab (r) ix-custom upholstery program





fab (rix) custom upholstery program

32 chairs 7 215 fabrics days



grade 1

brazil t 54103 Artichoke 8737 Relic 0605 Van Dyke 0611 Navy 8434

еиго сн Charcoal H5511 Navy AT30 Black AT33 **Burgundy AT31**

32 chairs 215 fabrics

7 days





FABRICS SHOWN ARE AS CLOSE TO ACTUAL COLOR AS PRINTING WILL ALLOW. SLIGHT VARIATIONS MAY OCCUR. PLEASE REFER TO THE ACTUAL EUROTECH FABRIC CARDS FOR TRUE REPRESENTATION OF THE COLOR









Pewter 0621

Cowhide 0605

Patina 8737

fab (r) ix custom upholstery program



Festive

Fog

Latte

Leaf

Tuxedo

grade 2

32 chairs
215
fabrics
7 days

FABRICS SHOWN ARE AS CLOSE TO ACTUAL COLOR AS PRINTING WILL ALLOW. SLIGHT VARIATIONS MAY OCCUR. PLEASE REFER TO THE ACTUAL EUROTECH FABRIC CARDS FOR TRUE REPRESENTATION OF THE COLOR.

fab (r) i x custom upholstery program

grade 2



32 chairs
215
fabrics
7 days

ACTUAL COLOR AS PRINTING WILL ALLOW. SLIGHT VARIATIONS MAY OCCUR. PLEASE REFER TO THE ACTUAL EUROTECH FABRIC CARDS FOR TRUE REPRESENTATION OF THE COLOR.

moda м

Agave

Anthem

Derby

Onyx

Shiraz

FABRICS SHOWN ARE AS CLOSE TO

fab (r) ix custom upholstery program

grade 2









32 chairs **7** days

FABRICS SHOWN ARE AS CLOSE TO ACTUAL COLOR AS PRINTING WILL ALLOW. SLIGHT VARIATIONS MAY OCCUR. PLEASE REFER TO THE ACTUAL EUROTECH FABRIC CARDS FOR TRUE REPRESENTATION OF THE COLOR.

fab (r) ix custom upholstery program



grade 2

32 chairs 215 fabrics

7 days

ring o Obsidian Mist Sapphire Scarlet Thyme $sassy \; \mathsf{m}$ Blue Char Glow **Berry** Cypress sojourn my Just Blue 004 Midnight 006 Alabaster 007 **Mist 014** Mango 019 tangent M Amber Chambray Metal Roulette **Toast** whirl T

Spinach 1717

Tomato 4242

Cadet 8404

Nugget 0605

FABRICS SHOWN ARE AS CLOSE TO ACTUAL COLOR AS PRINTING WILL ALLOW. SLIGHT VARIATIONS MAY OCCUR. PLEASE REFER TO THE ACTUAL EUROTECH FABRIC CARDS FOR TRUE REPRESENTATION OF THE COLOR.



the perfect prescription for practical, yet comfortable office seating. If you deal with hospitals, clinics or any other area of the healthcare industry you have got to take a look at our selection of fabrics... durable, easy care, easy maintenance fabrics with 25 styles to choose from. Please contact customer service and ask about Healthcare C.O.M. capabilities at 1.800.637.0005.





grade 3

32 chairs
215
fabrics
7 days



FABRICS SHOWN ARE AS CLOSE TO ACTUAL COLOR AS PRINTING WILL ALLOW. SLIGHT VARIATIONS MAY OCCUR. PLEASE REFER TO THE ACTUAL EUROTECH FABRIC CARDS FOR TRUE REPRESENTATION OF THE COLOR.





grade 3

32 chairs

215 fabrics

7 days


FABRICS SHOWN ARE AS CLOSE TO ACTUAL COLOR AS PRINTING WILL ALLOW. SLIGHT VARIATIONS MAY OCCUR. PLEASE REFER TO THE ACTUAL EUROTECH FABRIC CARDS FOR TRUE REPRESENTATION OF THE COLOR.







grade 3



32 chairs

 $\underset{\text{fabrics}}{215}$

7 days

FABRICS SHOWN ARE AS CLOSE TO ACTUAL COLOR AS PRINTING WILL ALLOW. SLIGHT VARIATIONS MAY OCCUR. PLEASE REFER TO THE ACTUAL EUROTECH FABRIC CARDS FOR TRUE REPRESENTATION OF THE COLOR.



Coral Azalea

trapeze D



Mint Chocolate



Regency Red



Steel



Violet


fab rix Your Fabric... Our Chairs... Unlimited Options.





C.O.M. (Customer's Own Material)

Any chair in the entire Fabrix® Program can be upholstered with your supplied material for a truly custom look. Please reference the C.O.M. yardage listed for each chair. All C.O.IM. chairs are Grade 1 pricing.



PLEASE NOTE THAT C.O.M. FABRICS ARE NOT TESTED BY **EUROTECH FOR CAL117 OR OTHER PERFORMANCE STANDARDS**

page		model number	series	overall dimensions (w x d x h)	seat (w x d)	back (w x h)	seat height	lbs	cube
4-5		SYMB & SYMBHR	SYMBIAN	26.75 x 27 x 37-41 (headrest - adjust from 3.25 - 8.5" and adds 9 lbs to weight)	20.5 x 20	20 x 25	19.75 - 23.75	63	7.87
6-7	*	CONCEPT 2.0	CONCEPT 2.0	26 x 25.5 x 38-43.5	20 x 19	20 x 22	18-22	64.5	9.05
8, 9		NUV1	NUVO	27 X 16.5 X 39.4-42.9	19.3 X 14.9	18.9 X 23.6	17.7 - 21.3	48	7.1
8, 9		NUV1 + HRNUV	NUVO	27 X 16.5 X 47.2-50.8	19.3 X 14.9	18.9 X 31.5	17.7 - 21.3	50	7.1
10, 11, 12, 13		ME7ERG	ERGOHUMAN	30 x 29 x 45.3-49.6	20.5 x 18	20.6 x 27.5-34.5	18.1 - 22.9	66	10.8
10, 11, 12, 13		ME8ERGLO	ERGOHUMAN	30 x 29 x 39.4-43.7	20.5 x 18	20.6 x 22.4-27.7	18.1 - 22.9	64	9.2
12, 13	-	LE9ERG	ERGOHUMAN	20 x 29 x 45.3-49.6	20.5 x 18	20.6 x 27.5-34.5	19.3 - 24	66	10.9
12, 13		LE10ERGLO	ERGOHUMAN	30 x 29 x 39.4-43.7	20.5 x 18	20.6 x 22.4-27.7	19.3 - 24	64	9.0
12, 13		LEM4ERG	ERGOHUMAN	29.5 x 27.5 x 45.3-51	20.5 x 17.3	20.5 x 27-29	18.5 - 22.2	66	10.9
12, 13		LEM6ERGLO	ERGOHUMAN	29.5 x 27.5 x 38.2-44.3	20.5 x 17.3	20.5 x 20.9-23.2	18.5 - 22.2	64	9.0
14, 15	皇	MT9400	APOLLO	26 X 20 X 36-40.5	20.5 X 19.3	19.5 X 20	18.1 - 21.7	54	5.6
16	1	MMT9300	APOLLO	26 X 20 X 36-40.5	20.5 X 19.3	19.5 X 20	18.5 - 22	54	5.7
16		MTG9900	APOLLO	24 X 20 X 36	20.5 X 19.3	19.5 X 20	18.9	39	6.2
17	皇	MFT945SL	APOLLO	26 X 20 X 36-40.5	20.5 X 19.3	19.5 X 20	18.9 - 22.4	54	6.1
17	皇	MFT9450	APOLLO	26 X 20 X 36-40.5	20.5 X 19.3	19.5 X 20	18.5 - 22	54	6.0
18	1	MTHB94	APOLLO	26 x 22 x 40 - 46 (back ratchets up/down 2.8")	20.5 x 19	19 x 25	18.5 -22	47.5	6.5
18	文	MFHB9SL	APOLLO	26 x 22 x 40.5 - 46.5 (back ratchets up/down 2.8")	20.5 x 19	19 x 25	19 - 22.5	55.5	7.2
19	1	MM95SL	APOLLO	26 X 24 X 40.6-44.1	20.5 X 18.5	21.3 X 22.4	18.9 - 22.4	57	6.9
19		MM9500	APOLLO	26 X 24 X 40.6-44.1	20.5 X 18.5	21.3 X 22.4	18.9 - 22.4	57	6.7



page		model number	series	overall dimensions (w x d x h)	seat (w x d)	back (w x h)	seat height	lbs	cube
20, 21	-	FUZ3GC, FUZ4GC	FUZION	24.5 X 23.5 X 37.5	20 X 17.75	20.5 X 24.25	19.1	46.5	9.5
20	*	FUZ8LX-LO	FUZION	26 X 27.5 X 40-46	20.5 X 19	20.5 X 24.5	18.3 - 23	63	9.3
20	•	FUZ9LX-HI	FUZION	26 X 27.5 X 46-51	20.5 X 19	20.5 X 33	18.3 - 23	66	10
21		FUZ5B-LO	FUZION	26 X 27.5 X 40-46	20.5 X 19	20.5 X 24.5	18.3 - 23	63	9.3
21		FUZ6B-HI	FUZION	26 X 27.5 X 46-51	20.5 X 19	20.5 X 33	18.3 - 23	66	9.9
22		LE410	MAXX	26.5 X 28 X 41.5-44.5	20.5 X 20	22 X 27	19.3 - 22	58	7.6
22	*	LE450	MAXX	26.5 X 27 X 38.5-41.5	20.5 X 20	22 X 21	19.3 - 22	54	6.5
22	*	LEG470	MAXX	26.5 X 27 X 38	20.5 X 20	22 X 21	18.9	46	6.4
23	-	LE150	MANCHESTER	25 x 27.5 x 42.5-45	20 x 20	20 x 23.5	19.5-22	51	6.36
24	*	VE6200	ZYCO	26 X 26.5 X 47.5-50.5	21.3 X 21	20.5 X 25.5	17.7 - 20.5	63	7.9
24	*	VE6210	ZYCO	26 X 26 X 40-43	21.3 X 21	20.5 X 22	17.7 - 20.5	58	6.9
24	***	VE6230	ZYCO	26 X 25 X 40	21.3 X 21	20.5 X 22	19.3	45	6.4
25	2	VE111	EUROPA	22 X 25.5 X 41.5-45	17.7 X 19.7	18.5 X 23.5	18.5 - 22	48	5.5
25	*	VE222	EUROPA	22 x 25.5 x 35.8-39.4	17.7 x 19.7	18.5 x 18	18.5 - 22	45	4.7
25	**	VE333	EUROPA	22 x 25.5 x 35.4	17.7 X 19.7	18.5 x 18	17.7	39.5	5.0
26	P	708	ACE	27 X 25 X 47-50	22.5 X 19	21.5 X 29.5	18.5 - 21.3	53	8.2
26	P	758	ACE	26 X 25 X 41-44	20.5 X 19.5	20.5 X 23.5	18.5 - 21.3	50	7.2
26, 27	A	564G	ACE & ESTEEM	23.5 X 25 X 35.5	20.5 X 19	20.5 X 20 (X3)	17.3	35	4.9



page	_	model number	series	overall dimensions (w x d x h)	seat (w x d)	back (w x h)	seat height	lbs	cube
27	*	515	ESTEEM	24 X 24 X 43-46	20.5 X 18.5	19.5 X 27	17.7 - 21.3	43	6.1
27	*	555	ESTEEM	24 X 24 X 37-40	20.5 X 19	19.5 X 20.5	17.7 - 21.3	41	6.1
28	-	LE4200	VERONA	25.5 X 28 X 41.75-45.25	20 X 19.5	20 X 27	18.7 - 22.2	41	6.1
28	-	LE9408	PRIMA	26.5 X 27 X 45-48	21 X 19.5	21 X 26.5	18.9 - 22.45	51	11.5
29	-	LE9406	ODYSSEY	26 X 27 X 44-47	21 X 18.5	21 X 26.5	18.1 - 21.6	45	6.7
30	-	LE8505	LOUISVILLE	25.5 X 21.5 X 40.5-43	20 X 18.5	20.5 X 24	18 - 21.2	57	7.9
30	*	LE8300	LEXINGTON	29.5 X 28 X 43-46.5	20.5 X 20	20.5 X 24	20.5 - 23.2	53	8.0
31	1	BM9000	EXCELSIOR	30 X 28 X 42-45.5	22.25 X 21	22 X 25.5	20 - 23.5	70	8.2
31	-	24/7	24/7	26 X 25 X 38.5-44.5	20 X 20	20 X 21	19 - 22.5	59	6.7
32	*	FE900	TRIBECA	26 X 21 X 40.2-43.7	21 X 20	20 X 26	18.7 - 22.2	43	6.7
32		FEG940	TRIBECA	20 X 21 X 38	20 X 21	21 X 21	17.9	42	11.0
32	*	ME8260, ME9260	INDY	28 X 28 X 40-44	21 X 20	20 X 25 (X3.5)	18.5 - 22	41	6.3
33	1	MT3000	MAZE	24 X 20 X 35-39	19 X 17.5	19 X 18	17.5 - 21.1	34	4.25
34	*	MT6500	KARI	24.5 X 22.5 X 36.75-41.5	18 X 18.5	19.75 X 22.5	18.5 - 23	39	4.7
35	1	WAU	WAU	27.25 X 27 X 39-42.5 For high back add 7"	18.5 X 21	22.5 X 25	17.75-21	50	9.7/11.
37	1	MC500	PULSAR	24.5 x 27.5 x 39-42.5	20 x 19	20 x 21.5	18-21.5	33	5.5
36-37	-	MC2100	AXIS	23.5 x 25.5 x 36-39	18.25 x 15.75	18.25 x 18.5	18.5-22	25	7.4
38		SWARM (with arm)	SWITCH	25.5 x 19.5 x 34.5	19.5 x 18	19.5 x 14.5	17.5	61/ ctn	11.6/c
38		SW550 (no arm)	SWITCH	22.8 x 19.5 x 34.5	19.5 x 18	19.5 x 14.5	17.5	55/ ctn	116./c



pa	ge	model number	series	overall dimensions (w x d x h)	seat (w x d)	back (w x h)	seat height	lbs	cube
	39	NT5000ARM	FLIP	24 x 24.5 x 37.5	18 x 19	18 x 20	20	65	9.45/ctn
	39	NT1000	FLIP	19.5 x 24.5 x 37.5	18 x 19	18 x 20	20	65	9.45/ctn
40,	, 41	FM4080, LM5080	4x4 XL	29 X 26 X 40.5-47	20.5 X 19	20.5 X 24	18.1 - 21.7	61	7.4
40,	, 41	498SL	4x4 SL	29.5 X 26 X 37-43.5	20 X 19	19 X 20	18 - 21.5	60	6.0
40,	, 41	49802A, LM59802A	4x4	29.5 X 26 X 37-43.5	20 X 19 (X3)	`19 X 20 (X3)	18 - 21.5	60	6.0
40,	, 41	4984	CRUZE	24 X 25 X 34.5	20 X 19 (X3)	20 X 19	18.1	40	5.6
	42	FM5505, MM5506	AVIATOR	27.5 X 24 X 37-40.5	20.5 X 19	20 X 21	18.9 - 22.4	57	6.5
	43	FT1453	COUPE	27 X 23 X 34.5-42.5	19 X 19	18.5 X 19.5-22.5	18.5 - 23.6	49	5.4
	43	RG33	VIGOR	20 X 18 X 35-43	20 X 17.75	17 X 18	18.9 - 24	47	4.7
	44	FM4087	RACER	26 X 25 X 36.5-43	20 X 19	18.5 X 19.5-22.5	18.5 - 22	55	6.3
	44	1701	SLIDER	29 X 25 X 40-46	20 X 18	20.5 X 25	18.9 - 22.4	66	6.5
	45	FT5241, MT5241	NEWPORT	24 X 24 X 36-39.5	19.5 X 19	19 X 19	17 - 20.5	30	4.4
	45	FT5551	MYSTIC	25 X 25 X 34.5-37	20 X 17.75	19 X 18	17 - 20.5	36	4.5
	45	LT5213	TUSCANY	25 X 25 X 38-42	20 X 19	19 X 20.5	19 - 22.5	32	4.7
	46	FT4547	RACER ST	26 X 25 X 37.5-42.5	20 X 19	18.5 X 19.5-22.5	19.3 - 22.8	60	5.4
	46	OSS400	OSS	19.5 X 22 X 33-40.5	19 X 19	17.5 S 17	16.5 - 20.1	31	4.0
	47	JAY500	DRAFTING STOOL	18 X 23 X 36.5-48.25	17.5 X 17	14 X 12	22.8 - 33	33	3.0
	47	DFT9800	DRAFTING STOOL	25 X 24 X 43.5-56	20.5 X 19.3	19.5 X 20	26.5 - 36.5	58	5.7
	47	OSS400 w/ DSK500	DRAFTING STOOL	20 X 24 X 41-48	20 X 19	17.5 X 16.5	25.5 - 30.5	39	4.0





page		model number	series	overall dimensions (w x d x h)	seat (w x d)	back (w x h)	seat height	lbs	cube
48		FS8270, FS8277	BREEZE	25 X 21 X 33.75	17.5 X 19.5	19 X 13.5	19.5	22	3.4
48		FS9070, FS9077	BREEZE	25 X 21 X 33.75	17.5 X 19.5	19 X 13.5	19.5	22	3.4
48	*	FT8289	ECLIPSE	28 X 24 S 33.5-37	19 X 19	19 X 17	18.5 - 22	46	5.0
49	7	S3000 (4/ctn)	AIRE	20 X 19 X 34	18 X 18.5	19 X 14	17.7	50	8.3
49	7	S4000 (4/ctn)	AIRE	20 X 19 X 34	18 X 18.5	19 X 14	17.7	50	8.3
49		S5000 (4/ctn)	AIRE	20 X 19 X 33.5	18 X 18.5	18 X 14.5	17.7	50	8.3
50	H	8011	DAKOTA	25.75 X 20 X 32	19.5 x 20	18.5 x 13.5	18.1	23	4.0
50	A	9011	DAKOTA	24 X 19.7 X 32.3	18 x 19.7	17.7 x 14.2	18.9	30	4.0
50	7	8014	DAKOTA	19.3 X 18.5 X 31	19.3 x 18.5	18.5 x 13.4	17.3	18	3.1
50	1	VS8012	DAKOTA	26 X 18.5 X 33	19.5 x 18.5	18.5 x 15.7	19	24	4.5
51	A	7011	DAKOTA2 MESH	25.5 x 23.5 x 35.5	18 x 19	19 x 17	19	21.5	3.6
51		7014	DAKOTA2 MESH	21 x 25 x 35.5	18 x 19	19 x 17	19	18.7	3.3
51	A	7055SB	DAKOTA2 MESH	25.5 x 23.5 x 35.5	18 x 19	19 x 17	19	22.5	3.5

24-Hour Quick Ship Policy

In today's high-stakes marketplace driven by state-of-the-art technology, seating solutions must be available quickly and reliably.

Eurotech guarantees to stay ahead of your needs by maintaining an inventory of over 25,000 chairs.

We ship orders within 24 business hours providing:

- Customer is cleared for credit approval.
- Orders are received during normal business hours of 9 a.m. - 5 p.m. EST Monday - Friday, excluding holidays.
- · Chairs are in stock at time of order.

Non-shipment due to acts of God are not covered under this guarantee.

All chairs in the 24 hour quick ship program can be shipped via UPS. Please note that although our shipment methods include UPS, your order will be shipped via the best determined method based on time and quantity.

limited lifetime warranty

- Eurotech assures total customer satisfaction.
- Eurotech warrants to the original purchaser all components for the life of the product with the exception of upholstery and foam, which will be warranted for five years.
- Eurotech warrants to the original purchaser with proof of purchase that all parts will be free from material defects. Eurotech will repair or replace, at its option, any unaltered components.
- Customer's own material is not warranted.
- Warranty is limited to normal usage, not exceeding forty hours per week and 250 lb. weight.
- The warranty is limited to replacement or repair and does not cover cost of transportation and labor.
- There are no other warranties expressed or implied other than those specifically described.
- Eurotech shall not be liable for consequential or incidental damages arising from any product defect.



All our Eurotech chairs meet or exceed ANSI-BIFMA standards.





www.eurotechseating.com









Ergonomic Accessories Inc

15 West Pearce St Suite 11 Richmond Hill ON, L4B 1H6

www.eaergo.com Toll Free: (888) 374-6666

Phone: (905) 764-5228 Fax: (905) 764-0466

Customer Service and Literature requests:

info@eaergo.com

prices subject to change

